


Dimplex® wall-mount electric fireplaces offer an innovative way to add ambiance to just about any space.

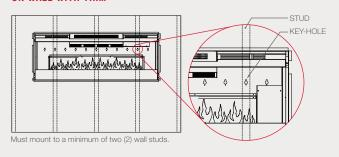
These sleek, space-saving designs solve any installation limitations as they do not take up any valuable floor space. They can be installed almost anywhere – simply plug into a standard household outlet and enjoy the warmth and romance of a fire.

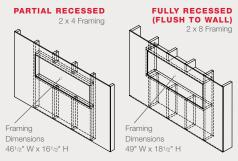
- An ideal way to create a compelling feature in any room.
- A smart, practical and efficient zone heating solution, designed to warm up to 400 square feet.
- Built with exceptional attention to detail to ensure reliability and durability.



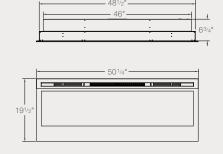
Installation – 3 Mounting Options

ON WALL WITH TRIM





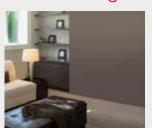
Dimensions








How to hang a Dimplex wall-mount electric fireplace



1 Select a space for your wall-mount electric fireplace near an electrical outlet.
Choose a model that fits your space and matches your décor.



2 Follow the assembly instructions which guide you through mounting the wall-bracket to your wall.



3 Simply hang the fireplace on the wall-bracket, plug it in and enjoy.



Chalet

DWF1204MA Mocha finish with river rock and driftwood ember bed 431/4" W x 20" H x 7" D

- **S** Cord Storage Capability
- □ Pedestal Base
- Instant Ambiance



Dusk

DWF1215B Black glass with glass ember bed 43" W x 19³/₄" H x 6" D

- **S** Cord Storage Capability
- □ Pedestal Base
- Instant Ambiance



Wakefield

DWF-1318 Espresso finish with river rock ember bed 50½" W x 20¾" H x 7½" D

- □ Pedestal Base
- Instant Ambiance







Convex

VCX1525 Black glass fireplace 22³/₄" W x 34¹/₂" H x 9" D

Direct-wire OptionInstant Ambiance

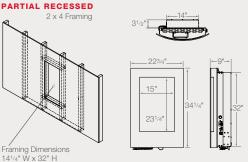
Installation – 2 Mounting Options

29³/₄" - 75³/₄"

Must mount to a minimum of one (1) wall stud.

ON WALL

Dimensions



Features



Flame

A blend of technology, artistry and craftsmanship – the patented Dimplex flame technology creates the illusion of a true fire.



Supplemental Heat

Includes a powerful fan-forced heater designed to keep the rooms you spend the most time in warm and comfortable.



Year-round Enjoyment

Enjoy the ambiance of the flame with or without heat for year-round enjoyment.



Safe

Front glass stays cool, making it safe to touch.



Economical

Economical to operate. Costing only pennies per hour.*



Green

The green alternative. No harmful particulates or emissions and 100% efficient.



Remote

Includes a convenient remote control for ease of use at your fingertips.



Quick Assembly

Sets up in minutes with step-by-step assembly instructions.

Specialty Features



Direct-wire Option

Fireplace can be direct-wired for a seamless look.



Cord Storage Capability

Allows you to conceal the electrical cord for a clean, cable-free look.



Pedestal Base

Pedestal base available as an optional way to display your fireplace.







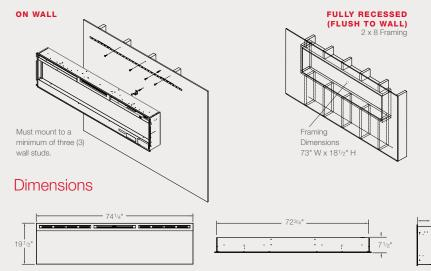
Glass-Free Design

Heat vents through the front of the open-faced wall-mount for immediate warmth.

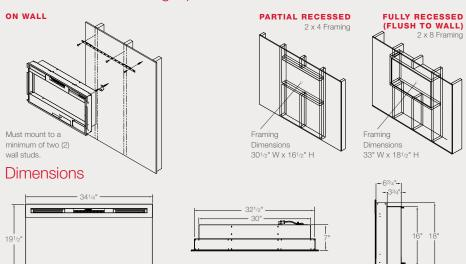
^{*} Based on national average residential electricity rate. Rates vary.



Installation – 2 Mounting Options



Installation – 3 Mounting Options



Wall-mount Fireplace Collection

	Wickson BLF34	Galveston BLF74	Synergy BLF50	Convex VCX1525	Reflections DWF24A-1329	Ossington DWF36AG-1452CP	Dusk DWF1215B	Chalet DWF1204MA	Wakefield DWF-1318	Ashmead DWF42AG-1450SR
Ember bed	Glass	Glass	Glass	Black Pebbles	Acrylic Ice	Acrylic Ice with Glass Ember Bed	Glass	River Rock & Driftwood	River Rock	Acrylic Ice with Glass Ember Bed
Flame technology	LED	LED	LED	Incandescent	LED	LED	LED	LED	LED	LED
Flame operates with and without heat	•	•	•	•	•	•	•	•	•	•
Heat exhaust location	Front	Front	Front	Bottom	Front	Тор	Тор	Тор	Тор	Тор
Direct-wire capabilities	•	•	•	•						
Built-in/recess capabilities	•	•	•	•						
Cord storage capability					•	•	•	•	•	•
Pedestal base included						•	•	•	•	•
Remote control included	•	•	•	•	•	•	•	•	•	•
Volts	120	120/240	120	120	120	120	120	120	120	120
Wattage	1,220	1,230/2,430	1,230	1,350	1,240	1,240	1,240	1,240	1,240	1,240
BTUs	4,163	4,197/8,290	4,197	4,606	4,231	4,231	4,231	4,231	4,231	4,231
Amps	10.2	10.3/10.1	10.3	11.3	10.3	10.3	10.3	10.3	10.3	10.3
Limited warranty	2-year	2-year	2-year	1-year	1-year	1-year	1-year	1-year	1-year	1-year

Your authorized Dimplex dealer:

Specifications, finishes and dimensions are subject to change and should be taken as a guide only. Protected by one or more of the following patents: U.S. Patents: 5,642,580, 6,269,567. Canadian Patents: 2,175,442, 2,310,414. Other patents pending. © 2014 Dimplex North America Limited.



Visit us online at: www.dimplex.com



